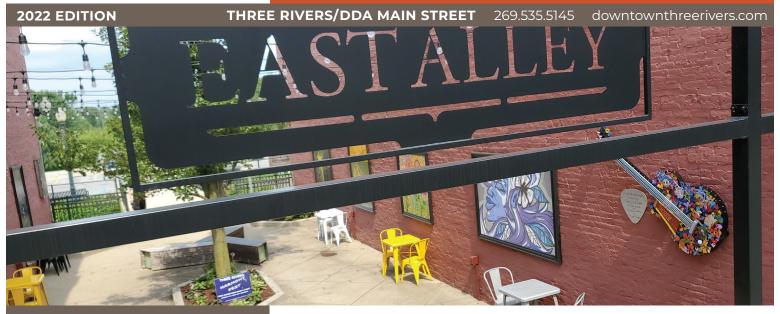


Discover Downtown Again!

Downtown Three Rivers is a success story in the making.



State of DOWNTOWN

Blocks

______Acres

50 Parcels

50 Parcel owners

400 Public parking spaces

First-floor storefronts

Residential units

Employed in district

Restaurants

Retail stores

>>>% Storefront vacancy rate

Property Value Increase (Est. one-year increase 2018–19)

Three Rivers Main Street is making a real difference.

We are working hard to make Three Rivers the place where you, your employees, and our neighbors will desire to live, work, dine and play to our greatest potential! We do this because we know that downtown Three Rivers is a success story in the making. A remarkably intact historic district, surrounded by parks and lakes and fabulous produce all around, with a vibrant community of artists, historians, makers and entrepreneurs.

Downtown's Goals

- Expand and enhance collaborative relationships to stimulate investment in downtown Three Rivers.
- Leverage existing arts, cultural and entertainment assets to support development of new, creative spaces, businesses and live/work space to generate round the clock activity.
- Improve physical appearance of buildings and built environment of downtown Three Rivers to increase value and tax base.



TRANSFORMING THREE RIVERS' DOWNTOWN



Our newly designated social district, Main Street Commons, allows for customers to purchase alcohol from approved bars and sip on them as they stroll Main Street, or visit the East Alley and Mural Mall!



As snow flies in Michigan, our downtown is now equipped thanks to a weatherization grant in the amount of \$6,000 received from the state. We were able to purchase outdoor heaters and bistro seating to provide socially distant outdoor gathering areas during the winter months.



Local artists brought many exciting and interesting pieces to our common areas, such as the East Alley, to celebrate our unique history. "Rock the River" is just one example of dimensional, metal art that can now be found in our outdoor, year-round gallery.

REINVESTMENT STATS 2020-2021

PRIVATE INVESTMENT

\$28,500

Program to date: \$730,089



Façade & Building Improvements
Program to date: 30



New Businesses
Program to date: 40

Community Profile

Three Rivers | 2021



Population **7,728**



Households

3.048



Median HH Income

\$49,721



Median Age

32.4 years



Housing Units



89% Housing is occupied **59%** Owner-occupied **40%** Renter-occupied

Main Street is Helping Businesses Thrive

- · R2: Retail and Restaurant Grant
- · Sign and awning rebate
- · Design assistance
- Meet on Main (business networking)

- · USDA Revolving Loan Fund
- · Market data
- · Match on Main funding program
- · Local façade programs

"Being a part of downtown Three Rivers and the Main Street program has afforded our food service business the opportunity to work with the state and other partnering programs to provide funding to keep our business alive and thriving through these unprecedented times."

-Nancy Russell, Owner, Landmark Taphouse and Grill

Downtown Drive Time Markets

	5 Minutes	10 Minutes	20 Minutes
Population	9,055	15,833	46,185
Households	3,523	6,191	17,733
Median HH Income	\$50,801	\$69,593	\$62,913

In-demand Businesses

Shopping & Retail

Arts, crafts and hobbies Kitchen, home and gifts Vintage/re-purposed goods Specialty foods


General/variety store

Food & Drink

Bakery Asian Deli/sandwich shop Steakhouse Mexican

Local Façade Grant re-established for Main Street building owners

Many thanks to City of Three Rivers for their pledge of an additional \$50,000 to the DDA/Main Street program. The funds will be allocated to further support our events and programming. We are also very pleased to report that we are able to re-instate our local façade grant to give building owners direct assistance with façade improvements and other necessary upgrades.



OLUNTEER SPO

"We like to volunteer and keep our Main Street looking clean and welcoming. We take pride as this our hometown and want to do everything we can to make it a masterpiece. We work, play and live here and like doing our part to make a difference."

—Mike Curtis and Lisa Devine, TRIM (Three Rivers Area Improvement Movement)



Social Connection





2,840+
Facebook Followers



Instagram Followers

Volunteer Connection





olunteer hours in 2020–2021



Volunteer hours (Program to date)



20,521 Yolunteer value in 2020–2021

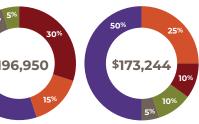


(Program to date)

In the Numbers

Income \$196.950

Expenses



- Program activities
- City/county support
- DDA support
- Memberships/fundraising
- Personal giving
- Promotion activities
- Design activities
- Economic vitality activities
- Organization activities
- Operations

Three Rivers' **Board of Directors**

Chair: Andrew George Secretary: Sherri Rivers Treasurer: Tim Raakman

City Manager/M mber: Joe Bippus

Member: John Wolgamood Member: Colin Monroe

Member: Lolita Foster

Executive Director: Tricia Meyer

Three Rivers Main Street Events 2020-21

- Community Clean Up Day
- Art on Main
- Sass in the City
- HarmonyFest



Women's club showing their support



Our first local art show on Main Street!





larmonyfest rocks the block again!

Michigan Main Street

The Leader in Grassroots **Economic Development**

Michigan Main Street provides technical assistance to local communities as they implement the Main Street Four-Point Approach®, a communitydriven, comprehensive strategy encouraging economic development through historic preservation in ways appropriate for the modern marketplace. The program aims to create communities distinguished by economically vital and vibrant commercial districts and downtowns, thereby making the state economically stronger and culturally diverse.

"Our downtown Main Street has remained resilient and resourceful and more focused than ever to reach our fullest potential. We are welcoming new businesses to the block on a regular basis and providing upper-floor housing to enhance our charming historic district and spur further economic development."

—Tricia Meyer, Executive Director, Three Rivers Main Street

Real Impact. The numbers prove it!



\$26,646,354

Private Investment

\$346,519,759

Program to date



\$12,929,313

Public Investment

\$128,919,620



37,197 2020-21 Volunteer Hours

810,704

Program to date



2020-21 New Businesses

1,622 Program to date



2020-21 Façade & **Building Improvements**

2,499 Program to date

Our Communities

